# Exploring HTTPS Security Inconsistencies: A Cross-Regional Perspective

Eman Salem Alashwali<sup>1,2</sup>, Pawel Szalachowski<sup>3</sup>, and Andrew Martin<sup>1</sup>

<sup>1</sup>University of Oxford, UK Email: {eman.alashwali|andrew.martin}@cs.ox.ac.uk

> <sup>2</sup>King Abdulaziz University, Saudi Arabia Email: ealashwali@kau.edu.sa

> > <sup>3</sup>SUTD, Singapore Email: pawel@sutd.edu.sg

Abstract—If two or more identical HTTPS clients, located at different geographic locations (regions), make an HTTPS request to the same domain (e.g. example.com), on the same day, will they receive the same HTTPS security guarantees in response? Our results give evidence that this is not always the case. We conduct scans for the top 250,000 most visited domains on the Internet, from clients located at five different regions: Australia, Brazil, India, the UK, and the US. Our scans gather data from both application (URLs and HTTP headers) and transport (servers' selected TLS version, ciphersuite, and certificate) layers. Overall, we find that HTTPS inconsistencies at the application layer are higher than those at the transport layer. We also find that HTTPS security inconsistencies are strongly related to URLs and IPs diversity among regions, and to a lesser extent to the presence of redirections. Further manual inspection shows that there are several reasons behind URLs diversity among regions such as downgrading to the plain-HTTP protocol, using different subdomains, different TLDs, or different home page documents. Furthermore, we find that downgrading to plain-HTTP is related to websites' regional blocking. We also provide attack scenarios that show how an attacker can benefit from HTTPS security inconsistencies, and introduce a new attack scenario which we call the "region confusion" attack. Finally, based on our observations, we draw some recommendations including the need for testing tools for domain administrators and users that help to mitigate and detect regional domains' inconsistencies, standardising regional domains format with the same-origin policy (of domains) in mind, standardising secure URL redirections, and avoid redirections whenever possible.

*Index Terms*—Internet, security, TLS, SSL, protocol, measurement, https, configuration, consistency, attack, application, transport.

## I. INTRODUCTION

The Transport Layer Security (TLS) protocol is one of the most important and widely used protocols to date. It provides integrity, secrecy, and authentication for application layer protocols such as the HyperText Transfer Protocol (HTTP), which carries sensitive data such as those transferred in e-banking, e-government, and e-commerce applications. Since its early versions, TLS, especially in the context of HTTPS, has been receiving scrutiny from the security research community. This, in turn, revealed a large number of vulnerabilities. As a result, new TLS versions, ciphersuites, HTTP security headers, and guidelines, have been introduced to achieve the desired security of HTTPS.

With the existence of multiple TLS versions, ciphersuites, and HTTP security headers, it is important to continuously assess the real world deployment of HTTPS security configurations. Several studies have assessed some aspects of HTTPS deployment in the real world, such as [1][2][3]. However, the quest for assessing the consistency of servers' HTTPS security guarantees in response to requests from different geographic regions for the same domain remains largely overlooked.

In this paper, we set out to answer the following question: If two or more identical HTTPS clients, located at different regions, make an HTTPS request to the same domain, on the same day, will they receive the same HTTPS security guarantees in response?

The contributions of this paper are as follows: first, we provide the first assessment for the inconsistencies of servers' HTTPS security guarantees in response to requests for the same domain from different regions. That is, we quantify servers that exhibit weakness indicators in their responses to *some but not all* regions. Second, we study the relationship between HTTPS security inconsistencies and URLs diversity, IPs diversity, and the presence of redirections. Third, we introduce a novel attack scenario that we call the "region confusion" attack. In this attack, the attacker exploits HTTPS security inconsistencies in servers' responses, and redirects a client's request, e.g. via DNS spoofing, from a region with strong HTTPS security, to another region with weak HTTPS security, to exploit the weaker region's weaknesses.

The rest of the paper is organised as follows: In section II, we provide a brief background and the threat model. In section III, we describe our experiment. In section IV, we summarise our results. In section V, we provide two attack scenarios. In section VI, we provide recommendations. In section VII, we summarise related work. We list some limitations in section VIII. Finally, in section IX, we conclude our research.

# II. BACKGROUND AND PRELIMINARY

# A. TLS, HTTP, and HTTPS

The TLS protocol [4][5], formerly known as SSL, is one of the most widely used protocols to date. It has been in use since 1996. The latest and sixth version of TLS is known as TLS 1.3 [5], which was standardised in August 2018. TLS operates below application layer protocols such as the HTTP protocol, to provide them with a secure channel. HTTP on its own is insecure. Indeed, websites running plain-HTTP are prone to eavesdropping, manipulation, and impersonation attacks. TLS consists of multiple sub-protocols including the handshake protocol, which is the most security-critical part of the TLS protocol. In the handshake protocol, both communicating parties negotiate the protocol version and the ciphersuite that will be used in subsequent messages of the protocol, authenticate each other<sup>1</sup>, and exchange the session keys. The ciphersuite is an identifier, represented by a string or a hexadecimal value, which defines the cryptographic algorithms (e.g. symmetric encryption) and their parameters (e.g. key length) that will be used in subsequent messages of the protocol. The negotiation of the protocol version and ciphersuite is intrinsic. It defines the security guarantees that the protocol can provide in a particular session. Some ciphersuites provide stronger security guarantees than others. For example, some ciphersuites provide the Forward Secrecy (FS) property (FS-ciphersuites) which provides resilience against mass surveillance, or the Authenticated Encryption (AE) property (AE-ciphersuites) which protects against attacks over the MAC-then-encrypt schemes, or both FS and AE (FS+AE-ciphersuites), while some other ciphersuites neither provide FS nor AE (non-FS+non-AEciphersuites). The same applies to TLS versions, where version TLS 1.3 provides stronger guarantees than older versions, which have known design weaknesses.

# **B. HTTP Redirection**

HTTP redirection, also known as URL redirection [6], is a technique that allows a resource (e.g. a website) to be reachable from multiple URL addresses. URL redirection also includes domain redirection, where a website is reachable from one or more domain names. For example, when a website can be reached through either its plaindomain (e.g. example.com) or its equivalent www-domain (e.g. www.example.com), it is because requests to the plaindomain are redirected to its equivalent www-domain, or vice versa. Similarly, domain redirection is used when requests to a domain with a generic Top Level Domain (gTLD) (example.com) are redirected to a regional domain with a country code TLD (ccTLD) (e.g. example.co.uk), or to a regional subdomain (e.g. uk.example.com). HTTP redirection can be achieved through various methods. However, one of the most widely used methods is redirection through the server redirection response, which is the method we consider in our work. The redirection response is identified by the response status code (300-308). In this method, upon receiving

<sup>1</sup>In our paper, we only consider unilateral server authentication, where only the client authenticates the server

the server's redirection response, the client uses the new URL provided in the Location header, and sends a new request to the new URL. The new URL that resulted from the redirection response can also perform a redirection, forming what we call a "redirection chain". The recommended maximum number of redirections that a client can accept is five redirections [6]. However, enforcing it may vary between client vendors.

# C. HTTP Headers

HTTP headers allow clients and servers to exchange additional information in the HTTP requests and responses. HTTP headers are sent as a key/value pairs, with the header name as the key. There are many types of HTTP headers, including those for signaling and specifying security policies, which we refer to as "security headers". In servers' security headers, the server sends one or more security headers to instruct the client to enforce a security policy. Some of the most important security headers are: (a) Content-Security-Policy (CSP) [7], to restrict the sources a client can load content from, to protect against code injection attacks such as Cross-Site Scripting (XSS) attacks; (b) Strict-Transport-Security (HSTS) [8], to inform the client to always enforce HTTPS, to provide protection against TLS layer downgrade attacks (see [9] for a taxonomy and a survey of TLS downgrade attacks); and the (c) Secure flag in the Set-Cookie header [10], to restrict sending the cookies over a secure HTTPS channel, to protect against leaking users' private data, and identity theft attacks.

# D. Threat Model

We assume an attacker aiming to cause an HTTPS client to connect to the requested domain in a region that provides weaker HTTPS security guarantees than those in the client's native region. The attacker's goal is to either exploit or enable a third party to exploit the "weaker" region's flaws that do not exist in the client's native region. The attacker can be represented by a man-in-the-middle, or a discriminatory server which can be due to a dishonest service provider, dishonest server administrator, or a malware. More concrete attack scenarios are provided in section V.

# III. EMPIRICAL STUDY

# A. Dataset

Our dataset consists of the top 250,000 most visited domains on the Internet, obtained from the Tranco list [11]<sup>2</sup>, a configurable research oriented top domains list, hardened against manipulation attacks. We first extract the top 1 million list, then we extract the top 250,000 from it. We choose to use the "standard" configurations of the list, which aggregates the ranks of "pay-level"<sup>3</sup> domains, which do not contain subdomains, from four widely used top domains lists: Alexa [12], Umbrella [13], Majestic [14], and Quantcast [15], over the past 30 days. We retrieved the list on the 10<sup>th</sup> of April, 2019. In our top 250,000 domains list, the majority of

<sup>&</sup>lt;sup>2</sup>https://tranco-list.eu/

<sup>&</sup>lt;sup>3</sup>According to the list's authors, "Pay-level" domain refer to "a domain name that a consumer or business can directly register." [11]

domains have generic TLDs in the form of "domain.TLD". However, our dataset contains 9.19% domains with "multilevel" TLDs, e.g. ccTLDs, which we identify by searching for domains that have more than one dot ".". We also check our list against Google's Safe Browsing database by setting up a local server using Google's open source Safe Browsing Go implementation [16], which receives updates frequently. We query Google's Safe Browsing database using the API v4 threatMatches using an HTTP POST request to the local server. We made the query on the 27<sup>th</sup> of June, 2019. We found a total of 250 malicious distinct domains in our dataset. The threat types, based on Google classifier, are: Malware (25 domains), unwanted software (29), and social engineering (197) (note: there is one domain that appeared in two threat types). In our results in the coming sections, we exclude known malicious domains.

## B. Setup

To conduct our experiment, we create five machines (clients), configured to be identical from all aspects (hardware, software, and configurations), physically located at five different geographic locations, rented from a cloud provider (Amazon Elastic Compute Cloud (EC2) [17]). We considered choosing locations that are geographically, economically, and politically distant. Therefore, we select a country from 5 different continents. The locations we choose are (continent, country): Australia, Australia (AU); South America, Brazil (BR); Asia, India (IN); Europe, United Kingdom (UK); North America, United States (US). Note that our choices are bound by the region's availability and requirements at Amazon EC2. For example, China would be an interesting region to have, however, it has different requirements such as a valid business license from the Chinese government, which we do not have. We first launch the first client in the first region using Ubuntu 18.04 Operating System (OS) and OpenSSL 1.1.0g and an updated Certificate Authority (CA) store, and we install and configure the software we need in our experiment including the scanners and their libraries. We then create an image of the first client's disk. After that, we create the remaining four clients with the same hardware specifications, running a copy of the first client's image.

# C. Data Collection

To collect data, we run two scans: a redirection scan followed by a TLS scan. The redirection scan collects data at the application layer such as the servers' response headers and the URL redirection chains. The TLS scan collects data at the transport layer such as the servers' selected protocol versions, ciphersuites, and TLS certificates. To run the scans, we use a mixture of existing open source and those developed in-house tools.

First, for the redirection scan, we develop our own redirection scanner using the Python's Requests 2.21.0 library [18], which allows us to automate sending HTTPS requests, collect response URLs, redirection chains (if exist), and the full content of response headers. Our scanner utilises a Transport Adapter that is configured with Chrome's latest version pre-TLS 1.3 ciphersuites. The ciphersuites list at this stage is not sensitive as we do not collect transport layer data at the redirection scan. However, the default ciphersuites list that is shipped with the Requests library is much longer than Chrome's list. Therefore, using Chrome's ciphersuites list has a performance advantage and can maximise the response rate as it contains the most widely supported ciphersuites. We disable the certificate validation as we use the redirection scanner to collect application layer data regardless of the certificate status.

For the TLS scan, we use the tls-scan tool, an open source fast TLS scanner [19]. We customise the tls-scan client to utilise the OpenSSL 1.1.1g which supports versions from TLS 1.0 to TLS 1.3, and to offer Google Chrome's latest version<sup>4</sup> ciphersuites, which adds support for three new TLS 1.3 ciphersuites besides Chrome's pre-TLS 1.3 ciphersuites.

After setting up the experiment clients, from each region, on the same day, we first run the redirection scan which gathers application layer data. The redirection scanner takes the domain names from our dataset as input. After that, for each domain, the scanner conducts an HTTPS GET request, collects the final response URL, and the URL redirection chain (if exists) starting from the requested URL until the one before the final response URL. In addition, we collect the response status codes and the full content of the response headers. After finishing the redirection scan, in each region, for each request made, we extract the domain (including the TLD and subdomains if exist) of the HTTPS final response, to use it as an input for the TLS scan phase. Note the difference in the input domains between the redirection scan and the TLS scan. The redirection scanner makes requests for the same domains in all regions. For example, if the dataset contains example.com, clients in all regions make requests to example.com. However, since our redirection scanner follows redirections, the response domain in the redirection scan may differ based on the region, e.g. the US-based client receives us.example.com while the UK-based client receives uk.example.com. The TLS scanner takes the final response distinct domains as input, and does not perform redirection as these are the final response domains based on the redirection scan results. The TLS scan results reflect the state of the final domain. We conduct both scans between the 11<sup>th</sup> and 20<sup>th</sup> April, 2019. However, requests for any set of domains from the five regions are sent on the same day. Finally, after the data is collected, we load and analyse them using MySQL database and queries. We describe the data analysis methodology in more detail next.

# D. Ethical Considerations

Our experiment is in compliance with the ethical considerations in carrying out measurement studies. First, we do not collect any private data. The data we collect is public meta data that are provided by websites to any client such as web browsers. Second, we do not perform so many handshakes as

<sup>4</sup>As of April 2019, version 74.0.3729.108.

to exhaust any single server. Our clients' handshakes can by no means be classified as a Denial of Service (DoS) attack.

# E. Data Analysis

To analyse data, we define HTTPS weakness indicators based on well-known security guidelines and recommendations that are adopted by secure HTTPS clients and servers. For example, using HTTPS not HTTP, using security headers such as HSTS and CSP. In addition, we define some TLS weakness indicators based on recommendations such as NIST's recommendations on using the latest TLS version and the secure ciphersuites that provide strong guarantees such as FS and AE [20]. We consider the security of servers' response from three vectors: (a) URLs security, (b) Security headers, and (c) Transport layer security (TLS). Then, to find inconsistent HTTPS cases, we count domains that satisfy a weakness indicator in *some but not all* of their responses to our clients in the five regions. In what follows, we define the weakness indicators in each vector.

- 1) URLs Security Weakness Indicators:
- plain-HTTP (final/intermediate) URL: This weakness indicator is satisfied if the server's response URL is using the plain-HTTP protocol. Needless to say, plain-HTTP does not give the security guarantees of HTTPS. We analyse the server's response URL from two perspectives: the response's final (landing) URL, and the response's intermediate URL(s) that appear in the redirection chain, if any. Our clients' requests are initiated using the HTTPS protocol, but may receive plain-HTTP in intermediate or final responses, depending on the server's response.
- Incompatible (final/intermediate) domain: This weakness indicator is satisfied if the server's response URL contains a domain that is different from the requested domain. By "incompatible" we mean unequal, different, or inconsistent. However, we avoid reusing the term "inconsistent" to avoid ambiguity as we already use the term "inconsistent" to describe unequal response for requests from the five regions with respect to the defined weakness indicators including the "incompatible (final/intermediate) domain" indicator. Similar to the previous indicator, we analyse the server's response domain from two perspectives: the response's final (landing) URL, and the response's intermediate URL(s) that appear in the redirection chain, if any. To examine the requested domains against the final/intermediate response's domain, we extract the "pay-level" domain (a.k.a. main-domain or base-domain) of the request and response domains using the tldextract Python library [21], which identify the pay-level domain by maintaining an updated list of all known public TLDs obtained from Mozilla's public suffix list [22]. Then, we compare them using a caseinsensitive equality check. If they are not equal, they are classified as incompatible. For the intermediate domains check, since a response may contain multiple intermediate URLs, this weakness indicator is satisfied if one or more intermediate domains are incompatible with the requested domain.

The compatibility check is implemented in Python. The results are then stored and queried using MySQL.

2) Security Headers Weakness Indicators:

- **No-HSTS:** This weakness indicator is satisfied if the Strict-Transport-Security header is absent from the server's response.
- **No-CSP:** Similar to the previous indicator but for the Content-Security-Policy header.
- No-"Secure"-Set-Cookie: This indicator is satisfied if the Set-Cookie header is sent in the servers' responses to the five regions' client requests to a particular domain, and one or more cookie values in the Set-Cookie header do not contain the Secure attribute value.

The headers' presence check is implemented in Python by parsing the headers which are loaded as a dictionary of key/value objects, where the header name is the key. The results are then stored and queried in MySQL.

- 3) TLS Weakness Indicators:
- Version <TLS 1.3: This indicator is satisfied if the server selects a TLS version less than TLS 1.3. TLS 1.3 is the latest version of the TLS protocol. Since it was standardised in August 2018 and our scan is in April 2019, the resulting inconsistencies against TLS 1.3 can be influenced by its recency. For this reason, we also examine "Version <TLS 1.2" weakness indicator, to have a balanced perspective.
- Version <TLS 1.2: This indicator is satisfied if the server selects a TLS version less than TLS 1.2. Versions less than TLS 1.2 are officially weak and should not be used today. This indicator is negated if the server selects version TLS 1.2 or TLS 1.3.
- Non-FS: This indicator is satisfied if the server selects a non-FS-ciphersuite. We define<sup>5</sup> non-FS-ciphersuites as those that do not support the Elliptic-Curve Diffie-Hellman (ECDHE) key-exchange, and also are not negotiated with version TLS 1.3 since TLS 1.3 enforces FS by design in separate extensions.
- Non-FS+Non-AE: This indicator is satisfied if the server selects a non-FS and a non-AE ciphersuite (non-FS+non-AE-ciphersuite), i.e. neither provide FS nor AE. We define non-FS+non-AE ciphersuites as those that do not support ECDHE, are not negotiated with version TLS 1.3, do not support the ChaCha20 symmetric encryption, and do not support the GCM symmetric encryption mode. This indicator is negated if the server selects either a FS-ciphersuite, or AE-ciphersuite, or FS+AE-ciphersuite.
- **Expired Certificate:** This indicator is satisfied if the server provides an expired certificate. The certificate expiration date is checked against the scan date using the tls-scan client [19].
- **Invalid Host Name:** This indicator is satisfied if the server provides an invalid host name in the certificate. The validation is based on the tls-scan client using the X509\_check\_host function in the OpenSSL library [23]. It checks if the certificate's Subject Common Name (CN)

<sup>5</sup>Our ciphersuites definitions are based on Chrome's TLS configurations.

or Subject Alternative Name (SAN) matches the specified host name.

# IV. RESULTS

In this section, we first provide a general overview of the response data. Then, we provide the results of our inconsistency analysis against each weakness indicator, which we defined in section III-E. In this section, we are concerned about inconsistencies. That is, we quantify domains that satisfy a weakness indicator in *some but not all* of their responses to our clients' requests from the five regions. We do not report domains that consistently satisfy a weakness indicator in their responses to the clients in the five regions.

#### A. Responses

Table I provides a summary of the "joint" response data. That is, a joint response is counted if we receive responses for requests from the 5 regions. We follow the best effort approach in data collections. That is, we do not investigate the reasons of failed responses in one or more regions, which can be for various reasons, and we count as a joint fail. However, the failure rate affects the collected data size, but not the validity of the collected data. We compile the data twice: first, without considering the response status code, i.e. any code (see the first half of Table I), which we prefix them by "Any". Second, when considering only those responses that provide the "200 OK" status code, which indicates that the HTTP request has succeeded (see the second half of Table I), which we prefix them by "Valid". We then dissect the overall HTTP(S) responses in both categories, i.e. the (Any/Valid) categories, into two sub-categories: "(Any/Valid) plain-HTTP Final response", which denotes responses with the insecure plain-text HTTP protocol (without TLS), and "(Any/Valid) HTTPS Final Response", which denotes responses with the secure HTTPS protocol. From the "(Any/Valid) HTTPS Final Responses", we count those with "(Any/Valid) Redirections >0". From those, we count the redirections that contain one or more "(Any/Valid) plain-HTTP Intermediate Response". As depicted in Table I, the "Joint Response" column shows the number of cases that received responses from the five regions. Finally, the percentages of the overall responses "(Any/Valid) HTTP(S) Final Responses" are computed over the dataset size (250,000). However, each indented row in Table I means that the percentages of that row are computed over the previous indentation level.

In the remaining sections, we base our analysis on the valid HTTP(S) and the valid HTTPS final responses (see the highlighted rows in the second half of Table I).

# **B.** HTTPS Security Inconsistencies

We now summarise the HTTPS security inconsistent cases that we find from three vectors: (a) URLs security, (b) Security headers, and (c) Transport layer security (TLS). 1) URLs Security: In this section, we consider the valid HTTP(S) final responses (the highlighted row labeled "Valid HTTP(S) Final Response" in Table I) as we require both plain-HTTP as well as HTTPS responses to be analysed. The results of our inconsistency analysis of URLs security are summarised in Table II.

First, regarding the plain-HTTP final URL indicator, we find 232 cases for domains that send their final responses in plain-HTTP URL to some but not all of the five regions. Needless to say, domains that send plain-HTTP responses are prone to impersonation attacks due to lack of authentication, data manipulation during transmission due to lack of integrity, and espionage, e.g. to steal users' credentials, due to a lack of secrecy (encryption). To understand the reasons for inconsistent plain-HTTP responses, we manually inspect the plain-HTTP final URLs in each region, within around two weeks after completing the scans. Through the Remote Desktop Protocol (RDP), we connect to the remote client, and from there we manually visit each website that resulted in plain-HTTP response, using the Firefox web browser. We identify several reasons for inconsistent plain-HTTP responses. We find that blocking pages play a considerable role in such inconsistencies, where these domains provide a valid plain-HTTP response (200 OK) status code, but display a plain-HTTP blocking page to inform the user that the requested domain (website) is not accessible in the client's region. See Figure 1 for sendspace.com case, and Figure 2 for gannett.com case. The latter is an American media company which owns the "US Today" newspaper. Out of the active websites at the time of the manual inspection, we identify blocking pages in (note: the total numbers provided here are excluding domains that did not respond to the manual inspection): 19/80 (23.75%) in AU, 20/98 (20.41%) in BR, 42/132 (31.82%) in IN, 28/93 (30.11%) in the UK, and 4/71 (5.63%) in the US. Clearly out of the five regions, IN has the highest percentage of blocking pages, followed by the UK, while the US has the lowest percentage. There are various reasons for regional blocking as also noted in [24], including, but not limited to: government orders (observed mostly in IN. See Figure 1 for example), GDPR compliance (mostly in the UK), business unavailability (e.g. a company does not offer its products to some regions).

Apart from regional blocking, there are indeed inconsistent cases where the same domain is deployed in plain-HTTP in some but not all regions. For example, the case of match.com, a high profile dating website, if visited from BR, the client is redirected to the plain-HTTP domain br.match.com, while all the other examined regions, such as the US, are provided with HTTPS. See Figure 3 for illustration. Interestingly, we revisited match.com from BR around four months after our initial observation. We find that it stopped redirecting to br.match.com, and when we manually visit br.match.com directly, we notice that it is using HTTPS, with a certificate starting from March 8, 2019, around one month before our scan. This indicates that the insecurity of br.match.com that we initially observed is due to insecure redirection, which redirects to the insecure plain-HTTP version of the website. From this case we find that visiting the regional domains manTABLE I: Summary of the redirection scan responses. The percentages of the responses "(Any/Valid) HTTP(S) Final Responses" are computed over the 250,000 input domains. Each indentation in a row means the percentages of that row are computed from the previous indentation level.

Response Type	Status Code	Joint Responses
Any HTTP(S) Final Response	Any	187,902 (75.16%)
Any consistent plain-HTTP Final Response	Any	10,320 (5.49%)
Any consistent HTTPS Final Response	Any	176,936 (94.16%)
Any consistent HTTPS with Redirections $> 0$	Any	86,123 (48.67%)
Any consistent HTTPS with plain-HTTP Inter. Response	Any	12,198 (14.16%)
Valid HTTP(S) Final Response	200	163,235 (65.29%)
Valid consistent plain-HTTP Final Response	200	9242 (5.66%)
Valid consistent HTTPS Final Response	200	153,761 (94.2%)
Valid consistent HTTPS with Redirections $> 0$	200	81,019 (52.69%)
Valid consistent HTTPS with plain-HTTP Inter. Response	200	11,873 (14.65%)

m Sit

 $\leftrightarrow \rightarrow$ 

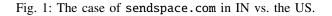
match

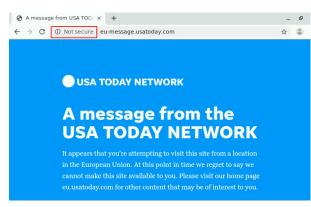


(a) sendspace.com over plain-HTTP in the IN due to block-ing.

Free large file hosting. Sen x +		-	e
← → C	Q	☆	٢
Send Space Send, Receive, Track & Share Your Big Filest	Tools	Cont	act Us

(b) sendspace.com over HTTPS in the US.





(a) gannett.com over plain-HTTP in the UK due to blocking.

G Gannett	× +		-	ø
$\leftrightarrow$ $\rightarrow$ C $\hat{m}$ ht	tps:// <mark>www.gannett.com</mark>		☆	
GANNI	TT			

(b) gannett.com over HTTPS in the US.

Fig. 2: The case of gannett.com in the UK vs. the US.

TABLE II: Summary of the URLs security inconsistencies. The "Inconsistent" column shows the overall inconsistent cases against the weakness indicator. The percentages are computed over the 163,235 valid joint HTTP(S) responses.

	Weakness Indicator	Inconsistent			
	plain-HTTP Final URL plain-HTTP Inter. URL	232 (0.14%) 501 (0.31%)			
	Incompatible Final URL Incompatible Inter. URL	280 (0.17%) 205 (0.13%)			
te de relaciona	mento, en X +				
C 🛈 N	ot secure br.match.com		G <sub>2</sub>	Q	☆

0

(a) match.com over HTTP in BR.

m <sup>•</sup> Match™	Meet Someone N × +	-
← → C	MATCH GROUP, LLC [US]   https://www.match.com	Q \$
match		Member Sign In

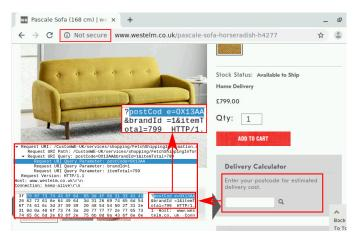
(b) match.com over HTTPS in the US.

Fig. 3: The case of match.com in BR vs. the US.

ually, e.g. br.match.com can be more secure than visiting the generic domain, e.g. match.com that redirects to the regional domain, to avoid potential redirection misconfigurations.

We also identify inconsistent cases of plain-HTTP due to partial HTTPS in some but not all regions. By partial HTTPS we refer to websites deploying HTTPS partially, e.g. in some pages such as login pages, while leaving the rest of the pages sent over plain-HTTP, which endangers users' privacy. This is the case we find in westelm.com which deploys partial HTTPS in the UK, while deploying full HTTPS in other regions such as the US. See Figure 4, which shows that some data such as users' postcode and item prices are sent in plaintext for the UK clients. We have emailed the customer service about this weakness, and we offered clarification and help, but we have not heard back yet.

Despite the fact that the user credentials of the weak and strong domains in the aforementioned two examples: the



(a) westelm.com browsing over HTTP in the UK. The image in the border shows some personal data such as postcode and product prices are sent in clear-text.

Modern & Conter	mporary SC × +		-	₽
$\leftrightarrow$ $\rightarrow$ C $\hat{\mathbf{n}}$ h	Q	☆	۲	
Home > Furniture > Sofas + Lo	veseats			
Filter By:	All Sofas + Loveseats			

(b) westelm.com browsing over HTTPS in the US.

Fig. 4: The case of westelm.com in the UK vs. the US.

US's match.com versus the BR's br.match.com, and the US's westelm.com versus the UK's westelm.co.uk, are not shared, and each region requires a separate account (we tested this manually), plain-HTTP final URL inconsistencies are still dangerous for several reasons. First, it provides degraded security for some regions' users. Second, high profile domains provide a false sense of security. For example, a user in one region that used to receive strong HTTPS security guarantees, will expect the same security guarantees if the user moved or traveled to another region. Third, the scenario of shared user credentials between different regions is not unusual, and we have found it used in amazon.com for example, where we can use a single credential among various regional domains such as amazon.com for the US users and amazon.co.uk for the UK users. This can enable an attacker who succeeds in redirecting a user from a secure version of the website in one region to an insecure one in another region, from compromising the user's credentials while using the insecure domain.

Second, in terms of **plain-HTTP intermediate URLs**, we find 501 inconsistent cases, where one or more plain-HTTP intermediate URLs are found in some but not all of the responses to the five regions. Note that the results in this indicator are computed out of HTTP(S) responses. However, if we compile the plain-HTTP intermediate URLs inconsistent cases out of the HTTPS final responses only, the number of inconsistent plain-HTTP intermediate URLs drops to 344, which means that 31.34% of plain-HTTP final URLs in one or more regions. Moreover, there are 105 (20.96%) domains of the plain-HTTP intermediate URLs inconsistent cases that intersect with

the domains of plain-HTTP final URLs inconsistent cases. Unlike final URLs which are normally visible to the user, e.g. through the URL bar in web browsers, intermediate URLs in redirection chains are invisible to the user, which make inconsistencies in plain-HTTP intermediate URLs worse than those in final URLs. plain-HTTP intermediate URLs can enable a man-in-the-middle attacker to impersonate an intermediate domain, and redirect the user to a malicious, e.g. a phishing website.

Third, in terms of **Incompatible Final URLs**, we find 280 inconsistent cases. We consider incompatible final URLs as a weakness indicator as they contradict the common security advice to users which recommends visually checking the compatibility of the requested domain (e.g. in e-mail links) against the displayed response domain, and suspect response domains that are incompatible with the requested domain. Although HTTP(S) response domains can be incompatible with the requested domain for benign reasons (e.g. a different brand name for a company), having incompatible response domains in some but not all of the regions is particularly suspicious. Table III provides few examples which we also cross-checked with the Chrome browser and found the same behavior that our dataset indicates. The examples also illustrate the difficulty of judging whether an incompatible final domain name is benign or not. For example, in the case of hoteis.com, the response domain hotels.com differs from the requested domain only in one letter, which is a common phishing technique. It also shows the lack of standard domain name format for regional domain names. While many domains tend to change either the subdomain or the TLD for regional domains, we found several cases of completely different domain names with regional indication. For example, requesting bbcchannels.com from the AU is redirected to www.bbcaustralia.com, a whole different domain name. The lack of standard regional domain names hardens the verifiability of the requested domain, and opens a door for phishing attacks when users benignly believe that the new domain name is a result of regional redirection.

Finally, in terms of **Incompatible Intermediate URLs**, we find 205 inconsistent cases. Note that we count the incompatible intermediate URLs inconsistencies regardless of the status of the final URLs. However, there are 100 (48.78%) of the domains in the incompatible intermediate URLs inconsistent cases that intersect with the domains of incompatible final URLs inconsistent cases. Unlike final URLs, intermediate URLs are requested silently in the background and are invisible to the user, which makes incompatible intermediate URLs even more suspicious than incompatible final URLs.

2) Security Headers: The results of our analysis of security headers' inconsistencies are computed over the valid HTTPS responses only as measuring security headers' inconsistencies is more meaningful in HTTPS connections. For the cookies, we check the consistency of the Secure attribute among HTTPS responses that have the Set-Cookie header in all the five responses to our clients' requests in the five regions.

As depicted in Table V. We find 517 inconsistent cases against the "No-HSTS", 481 against "No-CSP", and finally, 223 against the "No-Secure in Set-Cookie" indicator. The HSTS is the highest inconsistent security header, followed by

TABLE III: Examples of incompatible final domains and the regions they are found in.

Region	Initial Domain	Final Domain
AU	https://bbcchannels.com	https://www.bbcaustralia.com
UK	https://aa.com	https://www.americanairlines.co.uk/homePage.do?locale=en_GB
UK	https://live2all.com	https://www.livetotal.net
UK	https://cartoonnetworkasia.com	https://www.cartoonnetworkeurope.com
US	https://hoteis.com	<pre>https://www.hotels.com/?pos=HCOM_US&amp;locale=en_US</pre>

TABLE IV: The tefal.com case of incompatible final response URLs found in BR and US regions.

Region	Requested Domain	Final Domain
AU	https://tefal.com	https://www.tefal.com.au
BR	https://tefal.com	https://www.arno.com.br
IN	https://tefal.com	https://www.tefal.in
UK	https://tefal.com	https://www.tefal.co.uk
US	https://tefal.com	https://www.t-falusa.com

TABLE V: Summary of the security headers inconsistencies. The "Inconsistent" column shows the overall inconsistent cases against the weakness indicator. The No-HSTS and No-CSP percentages are computed over the 153,761 valid joint HTTPS responses. The No-Secure in Set-Cookie percentage is computed over the 77,568 valid joint HTTPS responses that contain Set-Cookie headers.

Weakness Indicator	Inconsistent
No-HSTS	517 (0.34%)
No-CSP	481 (0.31%)
No-Secure in Set-Cookie	223 (0.29%)

TABLE VI: Summary of the TLS security inconsistencies. The "Inconsistent" column shows the overall inconsistency cases against the weakness indicator. The percentages are computed over the 152,836 valid joint HTTPS responses that also have responses in the TLS scan.

Weakness Indicator	Inconsistent
Version <tls 1.3<="" td=""><td>579 (0.38%)</td></tls>	579 (0.38%)
Version <tls 1.2<="" td=""><td>54 (0.04%)</td></tls>	54 (0.04%)
Non-FS	100 (0.07%)
Non-FS+Non-AE	71 (0.05%)
Expired Cert.	21 (0.01%)
Invalid Cert. Host Name	54 (0.04%)

the CSP then the Secure attribute in the Set-Cookie headers.

*3) Transport Layer Security:* The results of our analysis of transport layer security (TLS) inconsistencies are computed over the valid HTTPS responses that also responded to the TLS scan. The results of our analysis of TLS inconsistencies are summarised in Table VI.

Inconsistencies in the "Version <TLS 1.3" indicator are the highest. Versions <TLS 1.3 are prone to various attacks including several cases of downgrade attacks (see [9] for a background and a survey of downgrade attacks). TLS versions <TLS 1.2 do not support AE, hence, are prone to attacks over the MAC-then-encrypt schemes. In terms of "Non-FS", we find 100 inconsistent cases. Websites that select Non-FS ciphersuites endanger users' data for future decryption as nonFS ciphersuites do not provide protection to past session keys if the servers' long-term key is compromised at some point in time. We also find 71 inconsistent cases in the "Non-FS+Non-AE" indicator. Expired certificate and invalid host name in certificates have the lowest number of inconsistent cases. We exclude six inconsistent cases in the "Expired Cert." weakness indicator. In these cases, the inconsistencies arise from the fact that these certificates expired during the scan, where some clients connected to the server before the certificate's expiration while others connected to it after the certificate's expiration. Since the reason is related to the scan time, we decided to exclude them.

4) Relationship to URLs and IPs Diversity, and to Redirection Presence: We also check whether HTTPS security inconsistencies have a relationship to URLs and IPs diversity, and to the presence of redirections. To this end, we define three new criteria:

- *a)* Diverse URLs: is satisfied if the final URLs of a server's responses to the five regions clients' requests to a particular domain are not equal. We compare the final responses' URLs as is, including the protocol scheme part (i.e. http(s)://).
- b) Diverse IPs: is satisfied if the IPs of a server's responses to the clients' requests to a particular domain are not equal.
- *c)* Redirections >0: is satisfied if a server's responses to the clients' requests to a particular domain contain one or more redirections.

After that, for each criterion, we compute the number of domains that satisfy the criterion under two conditions:

- *a)* **Inconsistent** HTTPS responses that have some but not all responses satisfy a weakness indicator denoted by "Inconsistent" in Table VII. For example, the "expired cert." weakness indicator is satisfied if some but not all responses have expired certificate, and "version <TLS 1.2" if some but not all responses have version <TLS 1.2.
- b) Secure HTTPS responses that *do not* satisfy the weakness indicator (i.e. satisfy the negation of the weakness indicator that is specified in the second column in Table VII) denoted by "Secure" in Table VII. For example, in the "expired cert." weakness indicator, the secure cases are those that receive responses with valid certificates for the five regions clients' requests, and for "Version <TLS 1.2" indicator, the Secure cases are those that receive responses with versions  $\ge$  TLS 1.2 to the five regions clients' requests.

The higher the number we obtain from this calculation, the stronger relationship to the criterion (divers URLs, diverse IPs,

or redirection >0). To compute the percentages, as depicted in Table VII, for each of the three criteria we examine, we divide the number of "Inconsistent" cases that also satisfy the examined criterion by the total number of inconsistent cases. The same is applied to the "Secure" cases. We divide the number of "Secure" cases that also satisfy the examined criterion by the total number of secure cases. It should be noted that the total number of inconsistent cases, i.e. the divisor of the "Inconsistent" columns in Table VII should be equal to the results we obtained in our inconsistency analysis in Table II, Table V, and Table VI, expect in the "Divers IPs" criterion where this does not hold because we compute the total inconsistent cases that responded to the TLS scan, as we only collect IPs in the TLS scan, while the inconsistent cases in Table II, Table V are computed from the redirection scan.

The results show that domains with inconsistent HTTPS security tend to have higher percentages of diverse URLs and IPs, and to a lesser extent redirections, than secure domains. There are few exceptions (highlighted in gray color) in the TLS weakness indicators, where inconsistent cases with respect to "Non-FS+Non-AE" indicator have less diverse IPs than those in secure cases. Similarly, inconsistent cases with respect to "Version <TLS 1.2" and "Expired Cert." has less redirection >0 than secure cases. Table VII summarises these results, and Figure 5 demonstrates the percentages of URL diversity in inconsistent HTTPS responses compared to the secure ones. Note that inconsistent HTTPS against the "plain-HTTP Final URL" and "Incompatible Final URL" weakness indicators imply diverse URLs. This is because it is always the case that some URLs differ in the URL scheme ("https" vs. "http") in inconsistent HTTPS cases against the "plain-HTTP Final URL" weakness indicator, which implies diverse URLs. Similarly, it is always the case that some URLs differ in the domain names in inconsistent HTTPS cases against the "Incompatible Final URL" weakness indicator. This explains the 100% diverse URLs in the inconsistent cases against these two weakness indicators in Table VII. The same applies to the HTTPS inconsistent cases against the following weakness indicators: "plain-HTTP Final URL", "plain-HTTP Inter. URL", "Incompatible Final URL", and "Incompatible Inter. URL": they imply redirection, therefore the percentage of diverse URLs with them is 100% as illustrated in Table VII.

#### V. ATTACK SCENARIOS

We now provide two attack scenarios that can benefit from the regional HTTPS security inconsistencies.

#### A. Region-Confusion Attack

In this attack, the attacker is located on the communication channel and has control over it. It can passively eavesdrop, or actively inject, modify, drop, replay, or redirect messages, sent from, or to, the client or server. We assume that the domain has regional HTTPS security inconsistencies. That is, if two clients at different regions request the same domain (e.g. example.com), some regions receive weak security guarantees, while other regions receive strong guarantees. The requested domain may perform URL redirection based on

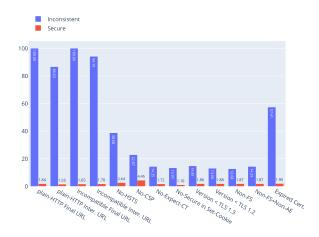


Fig. 5: A chart illustrating the percentages of diverse URLs in inconsistent versus secure HTTPS domains.

the region ("regional redirection") to a different domain that may have a different IP, contains a new or different subdomain, different TLD, or different documents. We assume the redirection occurs form gTLDs to ccTLDs, and not between ccTLDs. For example, requesting "example.com.sg" from the UK does not redirect to any other domain, while requesting "example.com" redirects to "example.co.uk". We also assume that the requested domain uses the same user credentials (e.g. username and password) such that users can login to multiple domains with the same credentials. Our attacker aims to force the user, e.g. via DNS spoofing if the targeted domains share the certificate, to connect to the weaker domain that has weaker security guarantees. For example, the attacker redirects a UK-based client's request for example.com from going to to example.co.uk to another regional domain that belongs to the same domain, but provides weaker HTTPS security guarantees, e.g. example.co.br. This allows the attacker to exploit the weaknesses that exist in the weak region's domain, e.g. perform an XSS attack, due to the absence of a security configuration, e.g. the CSP header, or perform TLS stripping attack, due to the absence of the HSTS header combined with the absence of the includeSubDomains (if the HSTS is present in the parent domain and the regional domain is a subdomain of the parent domain). This attacker model allows more persistent, and harder to detect attacks than in the classical phishing attacks, e.g. via a faked website. This is because, in this attack, the user is redirected to a legitimate website that accepts the user's credentials. The attacker can obtain and abuse, in the long-term, the user's credentials, as opposed to a faked phishing website, where the user is normally more likely to find out that the website is faked, due to the absence of real content.

#### **B.** Discrimination Attack

This attack scenario is based on the "discriminatory" adversarial model, which is initially introduced in [25]. This attacker is located on the server side. It can be represented by an insider attacker (dishonest system administrator), a dishonest

TABLE VII: The percentage of diverse final URLs, diverse IPs, and redirections >0 in two cases: inconsistent HTTPS responses that have some but not all responses satisfy a weakness indicator (Inconsistent) and consistent HTTPS responses that do not satisfy the weakness indicator (Secure). The "Diverse IPs" column results are computed over domains that responded to the TLS scan as we retrieve the IPs in the TLS scan only.

Vector	Weakness Indicator	Weakness Indicator Diverse URLs			Diverse IPs			Redirection >0			
vector	weakness indicator	Inconsistent Secure		Incons	Inconsistent Secure		Inconsistent		Secure		
URLs	plain-HTTP Final URL plain-HTTP Inter. URL Incompatible Final URL Incompatible Inter. URL	232 / 232 (100%) 434 / 501 (86.63%) 280 / 280 (100%) 193 / 205 (94.15%)	2822 / 153761 (1.84%) 2317 / 149012 (1.55%) 2576 / 155689 (1.65%) 2724 / 160378 (1.7%)	148 / 211 376 / 492 249 / 263 185 / 201	(70.14%) (76.42%) (94.68%) (92.04%)	56384 / 152836 53254 / 147729 55818 / 154501 58082 / 159026	(36.89%) (36.05%) (36.13%) (36.52%)	232 / 232 501 / 501 280 / 280 205 / 205	(100%) (100%) (100%) (100%)	81405 / 153761 76656 / 149012 83333 / 155689 88022 / 160378	(51.44%) (53.53%)
Headers	No-HSTS No-CSP No-Secure in Set-Cookie	200 / 517 (38.68%) 110 / 481 (22.87%) 32 / 223 (14.35%)	820 / 31062 (2.64%) 463 / 10403 (4.45%) 236 / 13684 (1.72%)	462 / 516 442 / 481 164 / 222	(89.53%) (91.89%) (73.87%)	13245 / 30945 4111 / 10382 7036 / 13637	(42.8%) (39.6%) (51.59%)	494 / 517 449 / 481 142 / 223	(95.55%) (93.35%) (63.68%)	19842 / 31062 7246 / 10403 6979 / 13684	(63.88%) (69.65%) (51%)
TLS	Version <tls 1.3<br="">Version <tls 1.2<br="">Non-FS Non-FS+Non-AE Expired Cert. Invalid Cert. Host Name</tls></tls>	77 / 579 (13.3%) 8 / 54 (14.81%) 13 / 100 (13%) 9 / 71 (12.68%) 3 / 21 (14.29%) 31/54 (57.41%)	389 / 35399 (1.1%) 2793 / 149939 (1.86%) 2714 / 146180 (1.86%) 2615 / 139558 (1.87%) 2804 / 14945 (1.87%) 2767 / 142126 (1.95%)	547 / 579 26 / 54 43 / 100 25 / 71 15 / 21 39 / 54	(94.47%) (48.15%) (43%) (35.21%) (71.43%) (72.22%)	27867 / 35399 56283 / 149939 55964 / 146180 55662 / 139558 56325 / 149945 55703 / 142126		532 / 579 21 / 54 57 / 100 38 / 71 6 / 21 37/54	(91.88%) (38.89%) (57%) (53.52%) (28.57%) (68.52%)	17038 / 35399 80153 / 149939 77903 / 146180 74241 / 139558 80499 / 149945 79950 / 142126	(48.13%) (53.46%) (53.29%) (53.2%) (53.69%) (56.25%)

organisation (e.g. giant cloud provider), or a malware that hit the server. It weakens the security guarantees provided to clients in some regions, for a powerful third-party's advantage, e.g. a state-level attacker, who has the capabilities to exploit this weakness. For example, the discriminatory attacker can deny some regions from some security guarantees such as the FS property, to enable the powerful third-party attacker to decrypt collected traffic either at present, due to the third party's powerful capabilities of breaking non-FS keys, or in the future once the server's long-term key is broken due to advancement in computing power, or if the key is given to the powerful third-party attacker, after the key is expired when it is no longer used by the server. The semi-trusted server colludes with, or compelled by, a powerful third-party attacker. This model gives the server a financial, legal, and reputation advantage over giving every session key or the decrypted traffic to the third-party powerful attacker. This attacker model is inspired by real-world incidents such as the "export-grade" cryptography, a depreciated US law that mandated weaker cryptography to products, including software, exported outside the US [26], in addition to the alleged "PRISM" program in which giant service providers open back-doors that are known to third parties (e.g. intelligence) [27].

# VI. RECOMMENDATIONS

Based on our analysis and observations in this experiment, we draw the following recommendations:

**Security favours simplicity.** As shown in section IV-B4, domains with inconsistent HTTPS security tend to have higher percentages of URLs and IPs diversity, and redirections, compared to domains with secure HTTPS. This suggests that the more complex the domain is (e.g. diverse IPs and URLs) the more inconsistent HTTPS security is.

Secure redirection, and avoiding redirection if possible. The security of intermediate URLs in redirections is no less important than the security of final URLs. Therefore, all intermediate connections need to be over TLS and need to deploy the same security measures as final URLs. This is also noted in [28], where they suggest strict redirection policy in the same vein as HSTS. We also recommend users to use the regional domain directly in their requests if known, as this can provide better security than requesting the generic domain that

redirects to the regional domain, to avoid insecure redirections, as shown in the case of match.com in section IV-B1. Additionally, avoiding redirections can be automated by a browser extension that buffers the URL chain and makes the request to the final URL, and by prioritizing regional domains in search engines.

TLS is not only about secrecy. While blocking pages content is public and may not require secrecy, the authenticity and integrity of such pages are still important to avoid Denial of Service (DoS) attacks for example. Therefore, domain owners and governments need to be aware of the TLS goals and the possible harm that can result from unauthenticated blocking pages and the users' habituation to them.

HTTPS security inconsistencies and the potential effect on Tor network users. The Onion Router (Tor) network aims to provide anonymity to its users. It hides users' location and the websites they visit online, by routing traffic through multiple relay servers run by volunteers all over the world [29]. In Tor, if the domain names are resolved using "SOCKS 4a", which passes hostnames to relays, or through "Tor-resolve", which uses Tor network to resolve host names remotely [29], this means that Tor users may be redirected to regional domain names that are different from their region. As our results show, there is evidence of HTTPS security inconsistencies in servers' responses to requests from different regions. Therefore, a user may end up connecting to a weaker version of the intended website, mainly because the generic domains, e.g. example.com are resolved in another region, e.g. in.example.com, which may have weaker HTTPS security.

**Regional domain format.** A single standard format for regional domains, with the same-origin policy in mind, can help in reducing phishing attacks' surface and help users identify malicious domains and redirections. The domain same-origin policy can be achieved in brand TLDs, where brands are used as a TLD instead of the traditional TLDs, and in regional subdomains, but not in ccTLDs.

**Tools for consistency and redirection testing.** Tools for consistency assessment may help administrators and users in mitigating and detecting HTTPS security inconsistencies.

# VII. RELATED WORK

In recent years, several studies have looked at servers' responses inconsistencies among clients that differ in some aspects such as client type, vantage point, or geographic location. However, to the best of our knowledge, our study is the first that reports on HTTPS security inconsistencies among different regions. In what follows, we summarise relevant work.

In terms of inconsistencies from the client type aspect, Mendoza et al. [30] analysed the inconsistencies of security headers in servers' responses to mobile versus desktop users. Out of the 70,000 examined Alexa's top domains, they found overall 2000 domains with inconsistencies in one or more of the examined security headers. Khattak et al. [31] measured the inconsistencies of servers' responses to anonymous (e.g. using Tor) versus normal users. They report 1.3 million addresses of the IPv4 address space and around 3.67% of the top 1000 Alexa domains either block or provide a degraded service to Tor users.

In terms of inconsistencies from the regional aspect, Afroz et al. [24] studied server-side blocking of regions. They confirmed the existence of servers that block users based on region. Several recent studies such as Samarasinghe and Mannan [32], and Fruchter et al. [33] reported inconsistencies in users' privacy such as the use of third party trackers between clients from different regions. Eijk et al. [34] studied a similar aspect and found that the inconsistencies in cookie notices are related to TLDs and not the user location. However, [34] pointed out this conclusion does not hold with com domains, where the location relates to cookie notices inconsistencies, because these generic TLDs perform redirection based on the location. Niaki et al. [35] provide a framework for measuring Internet censorship against users from different regions.

In terms of inconsistencies from vantage point aspect, Jueckstock et al. [36] examined the consistency of servers' responses to requests initiated from different vantage points (VP): cloud data centre, research university, residential network, and Tor gateway proxy. They found slight differences, and they recommend university VP over cloud providers VP in measurement studies, as the university VP generalises "slightly better" to the actual residential browsing experience.

From TLS configurations and HTTPS redirections aspect, Amann et al. [3] conducted TLS scans from various locations. They noticed a small fraction of inconsistencies in the HSTS and HPKP headers in the active scans, but they do not analyse them. Unlike Amann et al. who do not follow redirections and connect to the "base domain" in all regions, we do follow HTTPS redirections, then, we make TLS handshakes with the final response domains at each region (which can differ between regions). Following redirections is more representative of web browsers behaviour, and revealed inconsistencies. In terms of HTTPS redirections security, Chang et al. [28] examined Alexa's top 1 million domains and found that the majority (83.3%) of HTTPS redirections in TLS servers are insecure. Alashwali et al. [37] measured the differences in TLS configurations and certificates between plain-domains and their equivalent www-domains. They found that wwwdomains tend to be more secure than plain-domains. In addition, they found that over 50% of the HTTPS plain-domains that showed weaker configurations than their equivalent wwwdomain are redirected to www-domains. However, these redirections are not always secure.

#### VIII. LIMITATIONS AND FUTURE WORK

In terms of limitations, first, due to the dynamic and rapidly changing nature of the web, the domains and examples included in this study may have changed their configurations over time. This is a well-understood limitation in Internet measurement studies in general. However, even if some of those websites have changed, this does not diminish the value of the insights we gained from analysing those data. Additionally, this does not eliminate the existence of inconsistencies in another set of websites. Second, in order to scale, the HTTP and TLS connections to the domains were automated through programmable HTTP and TLS clients. These tools simulate an HTTPS client such as a web browser. However, we do not advertise a specific browser vendor in the requests' headers. Nevertheless, the domains we present in the tables or figures in this paper are cross-validated against the latest version of the Chrome browser at the time of the study. Additionally, we measure the consistency of servers' responses between different regions despite the client's vendor. We use the same client in all regions. Thus, our results should not be affected if a server provides different responses to different vendors. Third, in headers and TLS security inconsistencies, we check the values provided in the final response only and we do not check the intermediate URLs. Analysing each URL in the redirection chain is time and resource prohibitive for this project. Fourth, we analyse security headers in terms of headers' presence/absence only. Checking the headers' values such as syntax and configurations correctness is a further level in the analysis depth that is outside our paper's scope, and we leave it to future work. Fifth, we do not analyse the responses page content except the manual analysis we did in section IV-B1 to identify blocking home pages. Finally, we check our dataset domains (requests' domains) against known malicious domain by Google's safe browsing, and we exclude the responses of malicious domains requests from our analysis. However, we do not check intermediate or final response domains against malicious domains nor exclude them, if any.

# IX. CONCLUSION

In this paper, we demonstrated the existence of a previously unexplored phenomenon. That is, the existence of HTTPS security inconsistencies in servers' responses to clients located in five different regions. We quantified the HTTPS security inconsistencies we identified. These inconsistencies can provide a false sense of security among users from different locations, and can enable attacks that redirect the user's request to the weaker region to exploit the weaker region's weaknesses. We draw the recommendations from our experiment observations, which suggest standardising regional domain format and secure redirection, in addition to the need for testing tools for domain administrators and users that help to mitigate and detect regional domains' inconsistencies.

## References

- Z. Durumeric, J. Kasten, M. Bailey, and J. A. Halderman, "Analysis of the HTTPS Certificate Ecosystem," in *Proceedings of Internet Measurement Conference (IMC)*, 2013, pp. 291–304.
- [2] A. P. Felt, R. Barnes, A. King, C. Palmer, C. Bentzel, and P. Tabriz, "Measuring HTTPS Adoption on the Web," in *Proceedings of USENIX* Security Symposium, 2017, pp. 1323–1338.
- [3] J. Amann, O. Gasser, Q. Scheitle, L. Brent, G. Carle, and R. Holz, "Mission Accomplished?: HTTPS Security After DigiNotar," in *Proceedings of Internet Measurement Conference (IMC)*, 2017, pp. 325–340.
  [4] T. Dierks and E. Rescorla, "The Transport Layer Security (TLS)
- [4] T. Dierks and E. Rescorla, "The Transport Layer Security (TLS) Protocol Version 1.2," 2008, accessed Dec. 6, 2019. [Online]. Available: https://www.ietf.org/rfc/rfc5246.txt
- [5] E. Rescorla, "The Transport Layer Security (TLS) Protocol Version 1.3," 2018, accessed Dec. 6, 2019. [Online]. Available: https: //tools.ietf.org/html/rfc8446
- [6] R. Fielding and J. Reschke, "Hypertext Transfer Protocol (HTTP/1.1): Semantics and Content," 2014, accessed Jul. 2, 2019. [Online]. Available: https://tools.ietf.org/html/rfc7231#page-54
- [7] Mozilla, "Content Security Policy (CSP)," 2019, accessed Jun. 3, 2019. [Online]. Available: https://developer.mozilla.org/en-US/docs/ Web/HTTP/CSP
- [8] J. Hodges, C. Jackson, and A. Barth, "HTTP Strict Transport Security (HSTS)," 2012, accessed Aug. 31, 2019. [Online]. Available: https://tools.ietf.org/html/rfc6797
- [9] E. S. Alashwali and K. Rasmussen, "What's in a Downgrade? A Taxonomy of Downgrade Attacks in the TLS Protocol and Application Protocols Using TLS," in *Proceedings of Applications and Techniques* in Cyber Security (ATCS), 2018, pp. 468–487.
- [10] Mozilla, "Http Cookies," 2019, accessed Jun. 3, 2019. [Online]. Available: https://developer.mozilla.org/en-US/docs/Web/HTTP/Cookies
- [11] V. L. Pochat, T. V. Goethem, S. Tajalizadehkhoob, M. Korczyski, and W. Joosen, "Tranco: A Research-Oriented Top Sites Ranking Hardened Against Manipulation," in *Network and Distributed System Security Symposium (NDSS)*, 2019.
- [12] Alexa Internet, Inc., "Alexa Top Sites," 2019, accessed Jun. 30, 2019.
   [Online]. Available: http://s3.amazonaws.com/alexa-static/top-1m.csv. zip
- [13] Cisco Umbrella, "Umbrella Popularity List," 2019, accessed Jun. 30, 2019. [Online]. Available: http://s3-us-west-1.amazonaws.com/ umbrella-static/index.html
- [14] Majestic, "The Majestic Million," 2019, accessed Jun. 30, 2019. [Online]. Available: https://majestic.com/reports/majestic-million
- [15] Quantcast, "Top International Websites," 2019, accessed Jun. 30, 2019. [Online]. Available: https://www.quantcast.com/top-sites/
- [16] Google, "Safe Browsing API Go Client," 2019, accessed Jun. 27, 2019.[Online]. Available: https://github.com/google/safebrowsing/
- [17] Amazon Web Services, Inc., "Amazon EC2," 2019, accessed Jun. 29, 2019. [Online]. Available: https://aws.amazon.com/ec2/
- [18] K. Reitz, "Requests: HTTP for Humans," 2019, accessed Apr. 3, 2019. [Online]. Available: http://docs.python-requests.org/en/master/
- [19] Yahoo Inc., "tls-scan," 2016, accessed Sep. 8, 2018. [Online]. Available: https://github.com/prbinu/tls-scan
- [20] K. McKay and D. Cooper, "Guidelines for the Selection, Configuration, and Use of Transport Layer Security (TLS) Implementations," 2019,

accessed Oct. 8, 2019. [Online]. Available: https://nvlpubs.nist.gov/nistpubs/SpecialPublications/NIST.SP.800-52r2.pdf

- [21] J. Kurkowski, "tldextract," 2019, accessed Oct. 14, 2019. [Online]. Available: https://github.com/john-kurkowski/tldextract
- [22] Mozilla, "Public suffix list," 2019, accessed Oct. 14, 2019. [Online]. Available: https://www.publicsuffix.org/
- [23] OpenSSL Software Foundation, "X509\_check\_host," 2019, accessed Oct. 14, 2019. [Online]. Available: https://www.openssl.org/docs/man1. 1.1/man3/X509\_check\_host.html
- [24] S. Afroz, M. C. Tschantz, S. Sajid, S. A. Qazi, M. Javed, and V. Paxson, "Exploring Server-side Blocking of Regions," arXiv preprint arXiv:1805.11606, 2018.
- [25] E. S. Alashwali, P. Szalachowski, and A. Martin, "Towards Forward Secure Internet Traffic," in *Proceedings of Security and Privacy in Communication Networks (SecureComm)*, 2019.
- [26] Wikipedia, "Export of Cryptography From the United States," 2018. [Online]. Available: https://en.wikipedia.org/wiki/Export\_of\_ cryptography\_from\_the\_United\_States
- [27] —, "PRISM (Surveillance Program)," 2018, accessed Oct. 3, 2018. [Online]. Available: https://en.wikipedia.org/wiki/PRISM\_(surveillance\_program)
- [28] L. Chang, H.-C. Hsiao, W. Jeng, T. H.-J. Kim, and W.-H. Lin, "Security Implications of Redirection Trail in Popular Websites Worldwide," in *World Wide Web (WWW)*, 2017, pp. 1491–1500.
- [29] Tor, "Tor FAQ," 2019, accessed Jul. 15, 2019. [Online]. Available: https://2019.www.torproject.org/docs/faq.html.en
- [30] A. Mendoza, P. Chinprutthiwong, and G. Gu, "Uncovering HTTP Header Inconsistencies and the Impact on Desktop/Mobile Websites," in *World Wide Web Conference (WWW)*, 2018, pp. 247–256.
- [31] S. Khattak, D. Fifield, S. Afroz, M. Javed, S. Sundaresan, V. Paxson, S. J. Murdoch, and D. McCoy, "Do You See What i See? Differential Treatment of Anonymous Users," in *Network and Distributed System Security Symposium (NDSS)*, 2016.
- [32] N. Samarasinghe and M. Mannan, "Towards a Global Perspective on Web Tracking," *Computers & Security*, vol. 87, no. 101569, 2019.
- [33] N. Fruchter, H. Miao, and S. Stevenson, "Variations in Tracking in Relation to Geographic Location," in *Proceedings of Web 2.0 Security* and Privacy (W2SP) Workshop, 2015.
- [34] R. v. Eijk, H. Asghari, P. Winter, and A. Narayanan, "The Impact of User Location on Cookie Notices (Inside and Outside of the European Union)," in *Proceedings of Workshop on Technology and Consumer Protection (ConPro'19)*, 2019.
- [35] A. A. Niaki, S. Cho, Z. Weinberg, N. P. Hoang, A. Razaghpanah, N. Christin, and P. Gill, "ICLab: A Global, Longitudinal Internet Censorship Measurement Platform," in *Proceedings of Security and Privacy (SP)*, 2020.
- [36] J. Jueckstock, S. Sarker, P. Snyder, P. Papadopoulos, M. Varvello, B. Livshits, and A. Kapravelos, "The Blind Men and the Internet: Multi-Vantage Point Web Measurements," *arXiv preprint arXiv:1905.08767*, 2019.
- [37] E. S. Alashwali, P. Szalachowski, and A. Martin, "Does" www." Mean Better Transport Layer Security?" in *Proceedings of Availability*, *Reliability and Security (ARES)*, 2019, pp. 23:1–23:7.